

U | Contact

We realize ideas

Page 1/5

P/N 310951xx

xx=number of poles

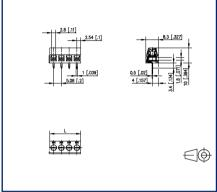
2025/04/29 Version: AF

Data sheet RT036xxHBLU Type 095

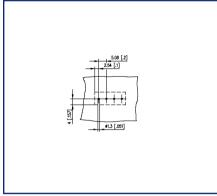
Illustrations



Dimensional drawing as an example



Drill pattern as an example





See enlarged drawings at the end of document

Product specification

- screw type terminal block, solderable
- centerline 5.08 mm, direction of connection 90°
- · lift system, modular
- color black





U | Contact

Data sheet RT036xxHBLU Type 095 Page 2/5

P/N 310951xx xx=number of poles 2025/04/29

We realize ideas

Version: AF

Technical Data			
General Data			
Tightening torque SEV	0.5 Nm		
Tightening torque UL	4.4 lb-in		
Solder pin length	3.4 mm		
min. number of poles	2		
max. number of poles	3		
Insulating material class	CTI 600		
clearance/creepage dist.	3.2 mm		
Protection category	IP20		
Insul. strip length	6 mm		
Rated current	13.5 A		
Overvoltage category	III	III	II
Pollution degree	3	2	2
Rated voltage	50 V	250 V	250 V
Rated test voltage	2.5 kV	2.5 kV	2.5 kV
Terminal data			
rat.wiring solid AWGmax	0.2 mm ² - 1.5 mm ² / AWG 26 - AWG 16		
rat.wiring strand.AWGmax	0.2 mm ² - 1 mm ² / AWG 26 - AWG 16		
Approvals			
C SUS V/A/AWG	300 / 10 / 26 - 16		
approval UL - File No.	E121004		
SEV	250 V / 17.5 A / T60		
Material			
insulating material	PA66		
flammability class	V0		
contact material	CuSn		
Contact surface	Sn		
terminal body thread	M3		
terminal body material	CuZnPb		
terminal body surface	Ni		
screw thread	M3		









We realize ideas

U | Contact

Data sheet RT036xxHBLU Type 095

Page 3/5

P/N 310951xx

xx=number of poles 2025/04/29

Version: AF

Technical Data	
screw material	8,8
screw surface	Zn Cr(VI)-frei/free
Glow-Wire Flammability GWFI	960 °C acc. to IEC 60695-2-12
Glow-Wire Flammability GWIT	775 °C acc. to IEC 60695-2-13
Climatic Data	
upper limit temperature	105 °C
lower limit temperature	-40 °C
general	
Tolerance	ISO 2768 -mH
Solderability	Acc. to JEDEC JESD22-B102E 245°C/5s

Application note

This product is a standard product of METZ CONNECT. METZ CONNECT is not aware of the specific intended use of the goods by the Customer or any customers of the Customer. The Customer guarantees that it has fully and sufficiently tested the use of the goods and any product modifications, product changes or product enhancements with regard to the specific intended use in accordance with the state of the art or in any other way. At METZ CONNECT's request, the Customer shall submit and make available meaningful evidence (e.g. test and laboratory protocols, certifications, etc.).







U Contact

We realize ideas

Page 4/5

P/N 310951xx

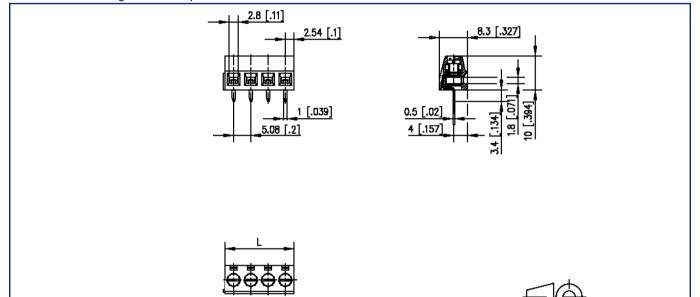
xx=number of poles

2025/04/29 Version: AF

Data sheet RT036xxHBLU Type 095

Illustrations

Dimensional drawing as an example



L=(pole size - 1) x centerline + 5.08 mm [0.2]





U | Contact

We realize ideas

Page 5/5

P/N 310951xx

xx=number of poles 2025/04/29

Version: AF

Data sheet RT036xxHBLU Type 095

Illustrations

Drill pattern as an example

