



We realize ideas

Page 1/5

P/N 311011xx

xx=number of poles

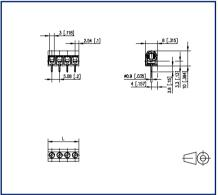
2024/12/04 Version: AE

## Data sheet RT016xxHBWC Type 101

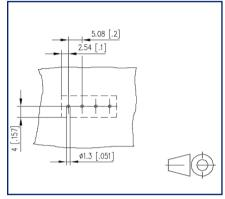
## Illustrations



Dimensional drawing as an example



Drill pattern as an example





See enlarged drawings at the end of document

#### **Product specification**

- screw type terminal block, solderable
- centerline 5.08 mm, direction of connection 90°
- · wire protector, fittable without loss of poles
- · color black







We realize ideas

Data sheet RT016xxHBWC Type 101

Page 2/5

P/N 311011xx xx=number of poles 2024/12/04

Version: AE

			version.
Technical Data			
General Data			
Tightening torque SEV	0.4 Nm		
Tightening torque UL	3.5 lb-in		
Solder pin length	3.8 mm		
min. number of poles	2		
max. number of poles	22		
Insulating material class	CTI 600		
clearance/creepage dist.	2.7 mm		
Protection category	IP10		
Insul. strip length	6 mm		
Rated current	17.5 A		
Overvoltage category	III	III	II
Pollution degree	3	2	2
Rated voltage	63 V	320 V	320 V
Rated test voltage	2.5 kV	2.5 kV	2.5 kV
Terminal data			
rat.wiring solid AWGmax	0.34 mm² - 1.5 mm² / AWG 28 - AWG 14		
rat.wiring strand.AWGmax	0.34 mm <sup>2</sup> - 1.5 mm <sup>2</sup> / AWG 28 - AWG 14		
Approvals			
CSUS V/A/AWG	300 / 15 / 28 - 14		
approval UL - File No.	E121004		
1.5 mm²	130 V / 17.5	A /T60	
Material			
insulating material	PA66		
flammability class	V0		
terminal body thread	M3		
terminal body material	CuZnPb		
terminal body surface	Ni + Sn		
screw thread	M3		
screw material	8,8		
screw surface	Zn Cr(VI)-frei/	free	







Data sheet RT016xxHBWC Type 101

We realize ideas

P/N 311011xx

xx=number of poles

2024/12/04 Version: AE

Page 3/5

Technical Data	
wire protector material	CuSn
wire protector surface	Sn
Glow-Wire Flammability GWFI	960 °C acc. to IEC 60695-2-12
Glow-Wire Flammability GWIT	775 °C acc. to IEC 60695-2-13
Climatic Data	
upper limit temperature	105 °C
lower limit temperature	-40 °C
general	
Tolerance	ISO 2768 -mH
Solderability	Acc. to JEDEC JESD22-B102E 245°C/5s

#### **Application note**

This product is a standard product of METZ CONNECT. METZ CONNECT is not aware of the specific intended use of the goods by the Customer or any customers of the Customer. The Customer guarantees that it has fully and sufficiently tested the use of the goods and any product modifications, product changes or product enhancements with regard to the specific intended use in accordance with the state of the art or in any other way. At METZ CONNECT's request, the Customer shall submit and make available meaningful evidence (e.g. test and laboratory protocols, certifications, etc.).







## **U** Contact

We realize ideas

Page 4/5

P/N 311011xx

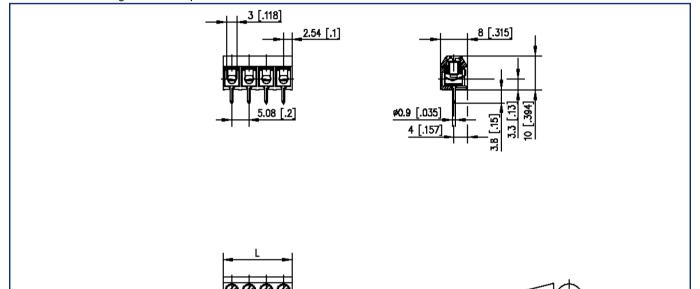
xx=number of poles

2024/12/04 Version: AE

# Data sheet RT016xxHBWC Type 101

## Illustrations

Dimensional drawing as an example



L=(pole size - 1) x centerline + 5.08 mm [0.2]







Data sheet RT016xxHBWC Type 101

We realize ideas

Page 5/5

P/N 311011xx

xx=number of poles 2024/12/04

Version: AE

## Illustrations

Drill pattern as an example

