



We realize ideas

Data sheet

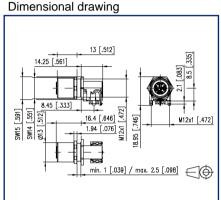
PC board jack M12, X-coded, 8-pole, IP67, 90° angled, max. 2.5 mm wall thickness, in individual parts

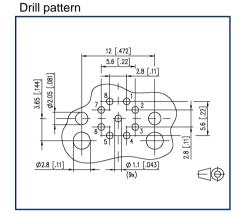
P/N MMT471A315-0003 EAN 4250184169505

> 2024/11/06 Version: N

Illustrations







See enlarged drawings at the end of document

Product specification

- PC board jack M12
- 8-pole, X-coded according to IEC 61076-2-109
- 90° angled
- 10 GBit suitable according to IEEE 802.3an
- THR solderable
- Side entry
- · Contact carriers green
- IP67 when plugged in
- · suitable for a wall thickness up to 2.5 mm
- · in individual parts
- suitable for applications in the railway industry according to data sheet





We realize ideas

Data sheet Page 2/7

PC board jack M12, X-coded, 8-pole, IP67, 90° angled, max. 2.5 mm wall thickness, in individual parts

P/N MMT471A315-0003 EAN 4250184169505

> 2024/11/06 Version: N

	Version: N
Technical Data	
General Data	
Dimensions	
Dimension (L x W x H)	30.65 mm x 16.82 mm x 18.95 mm
Dimension (L x W x H)	1.207 in. x 0.662 in. x 0.746 in.
Jack	M12
Coding	X-coded
For wall thickness (mm)	2.5 mm
For wall thickness (inch)	0.098 in.
Electrical characteristics	
Rated voltage	50 V AC / 60 V DC
Effective value of the withstand voltage	0.5 kV
Nominal current at 50 °C	max. 0.5 A
Insulation resistance	min. 100 MOhm
Overvoltage category	II
Degree of pollution	2
Mechanical data	
Material	
Material - Housing	CuZnPb
Material - Contact	CuZnPb
Contact surface	Ni + Au
Material - Insulating body	PA UL94 V0
Life - Number of mating cycles	>= 100
Tightening torque - Plug	0,6 - 1 Nm
Tightening torque - Jack mounting	3 Nm +/- 0,5 Nm (see illustration at the end of the data sheet)
Protection category	IP67 when plugged in
Climatic properties	
Temperature - Operating °C	-40 °C - 85 °C
Temperature - Operating °F	-40 °F - 185 °F







We realize ideas

Data sheet Page 3/7

PC board jack M12, X-coded, 8-pole, IP67, 90° angled, max. 2.5 mm wall thickness, in individual parts

P/N MMT471A315-0003 EAN 4250184169505

> 2024/11/06 Version: N

Technical Data	
Approvals	
Approval mark UL/CSA	E178484
Packaging	
Type of packaging	5 pc(s) / blister packaging
Standards/Regulations	
Railway applications	
Electronic equipment used on rolling stock	following to DIN EN 50155
Fire protection on railway vehicles	following to DIN EN 45545-2
Classifications	
ETIM 7.0	EC002637
ETIM 8.0	EC002637
ETIM 9.0	EC002637
Annilla d'anna da	

Application note

This product is a standard product of METZ CONNECT. METZ CONNECT is not aware of the specific intended use of the goods by the Customer or any customers of the Customer. The Customer guarantees that it has fully and sufficiently tested the use of the goods and any product modifications, product changes or product enhancements with regard to the specific intended use in accordance with the state of the art or in any other way. At METZ CONNECT's request, the Customer shall submit and make available meaningful evidence (e.g. test and laboratory protocols, certifications, etc.).







Data sheet Page 4/7

PC board jack M12, X-coded, 8-pole, IP67, 90° angled, max. 2.5 mm wall thickness, in individual parts

P/N MMT471A315-0003 EAN 4250184169505

> 2024/11/06 Version: N

Accessories

P/N	Designation
700701	M12 screw plug for jacks IP54





We realize ideas

Data sheet Page 5/7

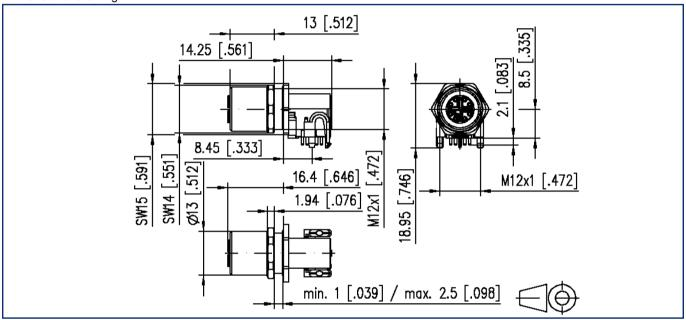
PC board jack M12, X-coded, 8-pole, IP67, 90° angled, max. 2.5 mm wall thickness, in individual parts

P/N MMT471A315-0003 EAN 4250184169505

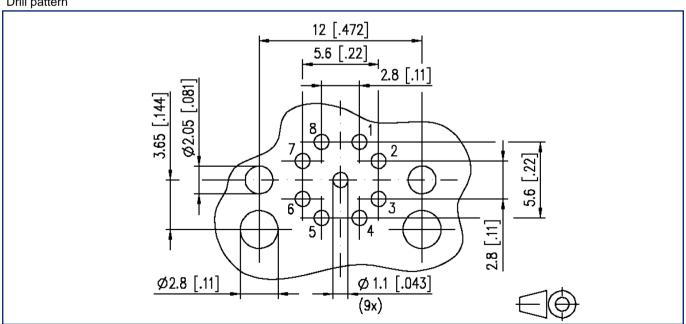
> 2024/11/06 Version: N

Illustrations

Dimensional drawing



Drill pattern







Data sheet

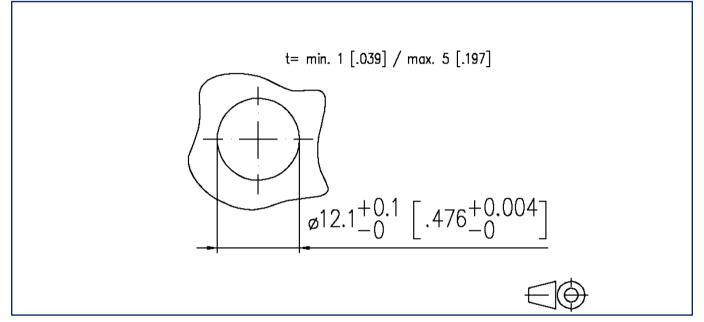
PC board jack M12, X-coded, 8-pole, IP67, 90° angled, max. 2.5 mm wall thickness, in individual parts

P/N MMT471A315-0003 EAN 4250184169505

> 2024/11/06 Version: N

Illustrations

Cut-out







We realize ideas

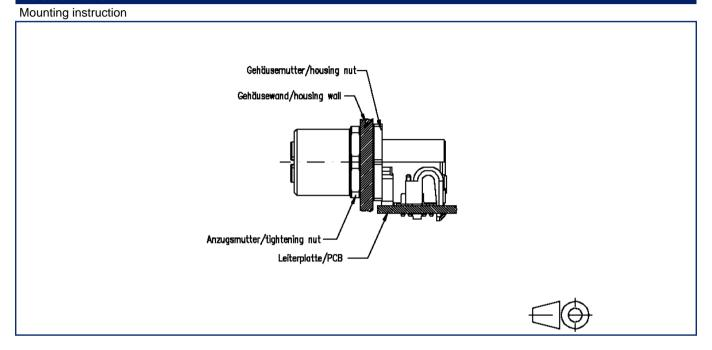
Data sheet Page 7/7

PC board jack M12, X-coded, 8-pole, IP67, 90° angled, max. 2.5 mm wall thickness, in individual parts

P/N MMT471A315-0003 EAN 4250184169505

> 2024/11/06 Version: N

Illustrations



Tightening torque - Jack mounting

3 Nm +/- 0,5 Nm (Measured between tightening nut and housing nut)



